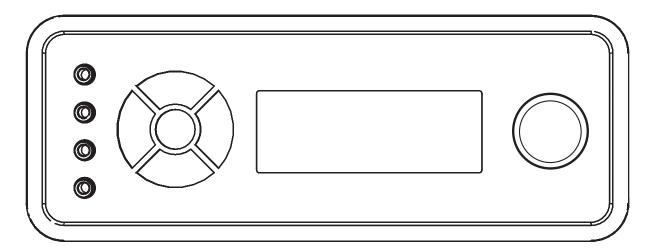
MASTERBUILT°

Controller Instruction Sheet

Gravity Fed Grill CGP24G1D, CGP28G1D, CGP30G1D

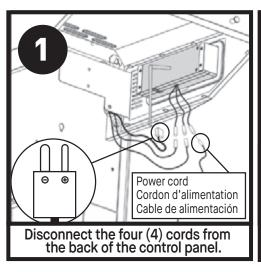


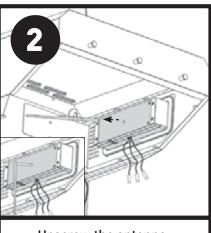


CAUTION

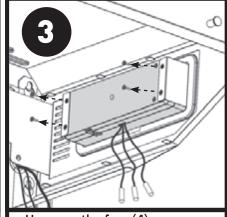


- · Always remove plug from outlet before servicing your grill.
- · Make sure your grill has fully cooled to avoid burns.
- · Some components may have sharp edges. Use caution to avoid injury.









Unscrew the four (4) screws holding the panel in place.

INSTALLATION:

- Insert the control panel into the side shelf and tighten the four (4) screws into its back to secure it in place (see step 3).
- Install the antenna by screwing it onto the back of the panel. Then, turn the top portion of the antenna as shown (see step 2).
- Connect the three cords from inside the grill to the digital control panel (see step 1).